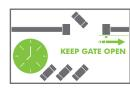
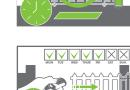
CHRONOGUARD TIMER TECHNOLOGY (a world first)

These operators are so advanced that they no longer need humans to look after them. With CENTURION's ChronoGuard timer technology onboard, many of the features can be set to operate automatically or be time-barred at any time you choose. Its built-in Real Time Clock and Calendar allows you to set up different exclusions, which can cater for public holidays, special

Once you've set up the D10 and D10 Turbo's ChronoGuard using the intuitive LCD screen on the controller, you'll start feeling particularly redundant. For instance:







If your factory is particularly busy during certain hours of the day from Monday to Friday, set the operators to keep the gates open during these peak times, allowing for quicker movement of vehicles in or out of your factory.

During all other times and over the weekend or public holidays, you'll have to use your CENTURION remote control, SMARTGUARD keypad, Lattice proximity reader, etc. to get in

Better still - automatically time-activate the Holiday Lockout feature when you go to bed, ensuring that only specific, authorised remotes will be able to open the gate while you're sleeping, keeping teenagers at home and unwanted 'visitors' out.

ChronoGuard gives you the ability to time-bar specific CENTURION code-hopping remote controls. This gives you the flexibility to control when specific remote control holders can open

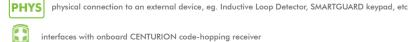
For example, your domestic staff may be given access to your property during the week, but on weekends you may prefer to limit their access to your property.

ChronoGuard technology allows for almost unlimited time-based functionality, all of which is very simply set up on the controller via the intuitive menu system and LCD user interface. The following functionality is available:

- Time-activate many of the physical inputs and outputs of the controller (see table below)
- · Time-bar many of the physical inputs and outputs of the controller, as well as particular remote buttons learned into the onboard receiver (see table below)
- The Real Time Clock and Calendar timer has the following flexibility:
- It supports 100 Time-periods, that may be set according to:
- Weekdays (M + T + W + T + F)
- Weekends (S + S) Automatic closing with adjustable time, pushbutton override and selectable according to gate position
- Any day of the week (M, T, W, T, F, S, S)
- Every day of the week (M + T + W + T + F + S + S)
- Special calendar events (family holiday, etc.) occurring on any date until the year 2100
- Annual calendar events (New Year's Day, etc.)
- Allows for multiple Time-periods to be set during a 24-hour period
- The Real Time Clock and Calendar timer is backed up for at least one hour to maintain the current time and date in the event that all power is removed from the controller

	Physical inputs						Physical outputs	
	Trg: Gate trigger	Ped: Pedestrian opening	FRX: Free-exit	Aux: Pillar light control	Lck/Stp: Holiday Lockout	Close: Closing safety beams	Aux IO: Auxiliary output	Light: Pillar light relay
Time-activate	×	✓	✓	✓	✓	✓	✓	×
Time-bar	PHYS 😜	PHYS ᇦ	PHYS 😜	PHYS 😜	PHYS 😜	PHYS ᇦ	PHYS 😜	PHYS 😜
	/ /	✓ ✓	✓ ✓	✓ ✓	✓ ✓	××	✓ X	✓ ×

Aux IO - open collector output that can be used to drive an external relay for operating any external device, eg. water feature, security lights, etc.



interfaces with onboard CENTURION code-hopping receiver

ACCESSORIES





Steel, Nylon RAZ or

A variety of rack available in

different lengths, for different

Nylon angle rack

strengths

CENTURION Infrared

beams



Always recommended on any gate automation installation

Passive sensitive edge provides additional protection against

POLOphone intercom Allows visitors to communicate with people inside in order to gain access to the property

and four-button variants.

Incorporates code-hopping

SOLO/Lattice Proximity

Access Control System

Proximity reader allowing for

level of security than a keypad

SMARTGUARD or Cost-effective and versatile wired and wireless keypad,









Steel pole for mounting



Solar supply Alternative means of powering A variety of wheel kits are available from your CENTURION the system - consult your

padlock



G-ULTRA GSM device The ultimate new GSM solution for monitoring and activating the operator via your mobile phone



Theft-resistant cage & Infused with the DNA of Retro-installable steel cage that innovation, the G-SPEAK ULTRA access to both pedestrians and increases the resistance of the vehicles, while offering a higher operator against theft between the user and the intercom gate station, effectively turning the user's phone into the

220V AC +/-10% @ 50Hz Input voltage¹ Motor voltage Motor power supply² Battery-driven (standard capacity - 2 x 7Ah) D10CHGRV02 - 1.8A @ 27.4V +/- 1% Battery charger Current consumption (mains supply Current consumption motor rated / peak load Current consumption 80mA Operator push force 40kaf 20kaf 30kgf 15kaf Gate mass – maximum 1000kg 240kg Gate length - maximum 50m 43 - 51m/min Gate speed - m/min^{3,4} 22 - 26m/min Gate speed - mm/sec^{3,4} 367 - 433mm/sec 717 - 850mm/sec 20T Module 4 Drive Pinion 17T Module 4 Maximum daily cycles 750 cycles/day Design life 250 000 cycles

D10

D10 Turbo

Operations in standby with standard battery Half day

TECHNICAL SPECIFICATIONS

Operating temperature Degree of protection Onboard receiver type

Manual override

Receiver frequency

Mass of unit packed

Packaging dimensions

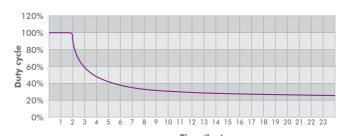
Receiver code storage capacit

FLUX SA Loop Detector

1. Can operate off a solar supply, consult your local dealer for assistance . Can increase battery capacity for longer standby times

Varies with load
Gate opening and closing speeds can be configured to run slower depending on the requirements of individual installations
With brush replacement interval of two years
Can increase battery capacity for longer standby times
Based on 4m gate with no external accessories such as infrared Safety Beams

DUTY CYCLE





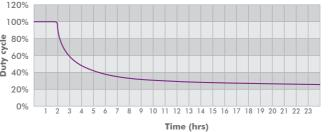


NOVA code-hopping onboard multichannel Lockable lever with key release










OVERALL DIMENSIONS









INDUSTRIAL SLIDING GATE OPERATORS

Intelligent speed control - high speed for greater security and convenience









D10 D10 TURBO

So much thought has been put into every aspect of the **D10** and **D10 Turbo** operators that we'll have to wait for technology to catch up before we can make any improvements!

Both operators use a battery-driven high-torque 24V DC motor, coupled to a robust gearbox to provide an automation system that is quick, powerful and battery backed-up – perfect for industrial and commercial applications where heavy gates

Upgrade to the lightning-fast **D10 Turbo**. It's the perfect solution for speed freaks to get their fix. Whether you're just in a hurry, or seriously concerned about your security, there is no time wasted with the **D10 Turbo** at your gate.

This beast will move a gate weighing up to 240kg at a blistering speed of 850mm/sec, and a gate weighing a tonne at an equally impressive 380mm/sec. It is our fastest operator

Easy to set up and easy on the eye, the **D10** and **D10 Turbo** have everything you'd expect from CENTURION.

Add an LCD controller that can monitor diagnostics and set any function at the touch of a button and you'll understand why you won't need another operator for a long time.



Attractive styling

These gate operators' sleek design and rugged, yet modern armour will complement any



Jam-free Manual Override

An innovative conical design means no more jamming. Both operators can be put into manual



Easy access for simple installations

units to install yet! We've incorporated a jacking system so levelling of the operator is a cinch. Mounting points are slotted allowing large adjustment to align the operator with the gate.



Intelligent automatic setup

setting the time on your watch. The D10 and D10 Turbo do all the thinking for you



Multiple operating features

With so many features, you're going to have to buy one of these operators just to try them all out! One of our favourites is Holiday Lockout Mode - once enabled, your gate will become totally immobilised. The only way to get in will be to go straight through - with something very



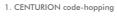
MAIN FEATURES

Speed and power

Brains and brawn! A robust but quiet 24V DC motor, coupled with a precision die-cast aluminium gearbox, generates enough torque to allow the **D10** to shift a four metre gate in ten seconds – and the D10 Turbo is even quicker. An oil-lubricated gearset makes sure that these operators will just keep on going.



Besides its code-hopping technology offering the highest level remote control security, this multichannel and multi-user CENTURION onboard receiver allows for a multi-button remote to operate any combination of the system inputs, such as Gate Trigger, Pedestrian Opening, Holiday Lockout, etc. It stores up to 500 transmitter buttons, and amongst other access control features, it provides the ability to selectively add and delete transmitter buttons saved into its memory





Intelligent speed control

An operator to suit your lifestyle. Play it safe and set your gate to move slowly so your children won't be hurt. If it's your security that you are worried about, open the gate so fast that you don't have to slow down when you turn into your driveway. It will lock behind you in a matter of seconds. There's not much criminals can do with a CENTURION gate operator standing in



Burglars have some nifty techniques to get into your home. Fortunately, criminals can't outsmart one of these motors. An Ambush Alarm will alert your security company if the opening or closing beams are interrupted for a pre-defined, but adjustable, time. Similarly, a Break-in Alarm will go off if the closing beam outside your house is interrupted. Their gig is up.



Battery backup

A 24V battery with rapid charger ensures that come low voltages, power spikes or failures, you can always get in or out!



Our intelligent LCD-based controller puts the power of the D10 or the D10 Turbo at your fingertips. An intuitive and user-friendly interface gives you access to features that you never even knew existed. Beyond setting one of the operators' numerous functions and monitoring diagnostic info - they will actually let you know if something is wrong. Somebody's been loitering at your gate? Your controller will tell you³.



so effortlessly! No more smarting thumbs or put-out backs.




Ready? With only two bolts required to secure either of the operators, these are our easiest

Once you've got it in, it basically sets itself up. Use your LCD controller to follow an easyto-use Q and A system that makes setting up things like gate End-of-travel Limits as easy as

Operate wirelessly, thanks to CENTURION¹



Alarm features (a world first)²





Advanced diagnostics

3. Fit a G-SWITCH device from CENTURION to receive SMS alarm notification

D10 AND D10 TURBO CONTROLLER FEATURES

Hardware features

- Fully-sealed plastic housing for controller to prevent ingress of dirt and insects
- Easy setup of controller using LCD user interface
- Removable connectors on controller for easy maintenance
- Watchdog IC ensures full and safe operation of controller
- · Optional Backup Memory Module allows backing up of all the information that has been set up in the system.

Electronic features

- Opening and closing safety beam inputs with beam circuit functional test¹
- High-security cleared-beam Autoclose in conjunction with safety beam (PIRAC) 1
- Break-in and Ambush Alarm (patent pending) with configurable outputs via onboard buzzer, Pillar Light relay, etc.¹
- Multiple Modes of Operation: Standard Mode, Condominium Mode (multi-user), Reversing Mode, PLC 2 and Deadman
- · Automatic closing with adjustable time, pushbutton override and selectable according to gate position
- Remote Gate Status Indicator (gate position, power failure, low battery, multiple collision detection and Pillar Light status indication)4
- Pedestrian opening (adjustable opening and Autoclose time)⁵
- Free-exit facility⁶
- Holiday Lockout⁵ configurable as Emergency Stop⁷
- Courtesy / Pillar Light Timer with adjustable time
- Fully-configurable pre-delays with multi-modal pre-flash⁸
- Multiple Operating Profiles to suit region of installation
 – select between ZA, CE, etc.
- Full configuration of gate operating parameters, including independent gate opening and closing speeds, ramp-up and ramp-down distances and crawl speed
- Positive Close Mode (e.g. ensure activation of electric fence contact switch)
- Onboard multichannel CENTURION code-hopping receiver with the ability to:
- learn transmitter buttons to specific functions (e.g. Gate trigger,
- Pedestrian opening, Free-exit, Pillar Light Control, Holiday Lockout)
- selectively delete specific transmitters that have been lost or stolen
- automatically learn transmitters into the system (Autolearn)
- automatically delete transmitters that are no longer in use (Delete-Not-Present)
- · Integrated ChronoGuard (patent pending) with Real Time Clock and Calendar timer offering multichannel time-activated and time-barring functionality
- Auxiliary output can be configured via the ChronoGuard timer to provide timer functionality to external devices, such as security lights, entrance fountain, etc.
- 1. Infrared safety beams or equivalent detection device must be fitted
- 2. PLC: separate inputs to open, close and stop the gate
- 3. Deadman Control Mode: separate inputs to open and close the gate, that must be held active to move the gate
- 4. Remote LED must be fitted 5. Onboard receiver must be used or external access control device such as keypad or keyswitch must be fitted
- 6. Inductive Loop Detector or infrared beams must be fitted
- 8. Pre-flash security / Pillar Lights must be fitted





Accurate and safe position control

With one of the D10s on quard, there's virtually no chance that your gates will damage your vehicle or hurt your children or pets. The tiniest obstruction will stop your gate dead in its tracks!